#### 75009629

# **DATA SHEET**

Valid from: 24.04.2019

EPIC® KIT H-A 10 TBF M20



#### Description

- H-A inserts, easy to service, with screw termination up to 2.5 mm<sup>2</sup> wire cross section
- The small H-A is used whenever there is minimal space
- Easy cable connection with strait cable entry in the contacts.
- Optimally matched components
- Reduced ordering effort
- No wrong orders





# Components of the combination

Article number of the combination 75009629

Housing H-A 10 Tbf (19439000) Insert H-A 10 BS (10441100)

# **General characteristics**

Series H-A 10 Version Female

Connection type Screw termination

Pin-arrangement 10 + PE Contact diameter 2,5 mm

Termination cross section Screw termination: 0,5 – 2,5 mm<sup>2</sup>

Degree of protection (DIN EN 60529) IP 65 (latched)
Degree of protection (NEMA 250/UL 50E) 12, 4 (latched)

Cycles of mechanical operation 100

Temperature range -40°C to +125°C, short term up to +125

### Materials and surfaces

Housing Zinc die-casting
Housing, surface Powder-coating, grey

Insert PBT

Contact, base material Copper alloy Contact, surface Hard-silver

#### **Electrical characteristics**

Rated Voltage, IEC 400 V
Rated Voltage, UL 600 V
Rated Voltage, CSA 600 V
Rated Impulse Voltage 4 kV
Rated Current, IEC 16 A
Rated Current, UL 16 A
Rated Current, CSA 16 A

Contact Resistance 1,5 - 4 mOhm

Degree of Soiling

Creator: JOKR1/PDP	Document: DB75009629EN	Page 1 of 3
Released: IVSE1/PDP	Version: 02	

# 75009629

# **DATA SHEET**

Valid from: 24.04.2019 EPIC® KIT H-A 10 TBF M20



# **Approvals**

VDE-Approval, VDE-REG.-Nr. UL File Number

B437 E75770





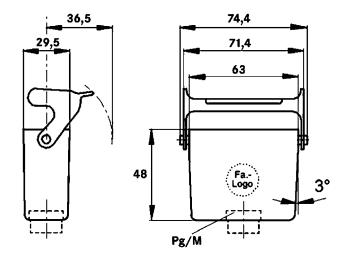
#### **Standards**

Safety Standard

IEC 61984; UL 1977; CSA-C22.2 182.3

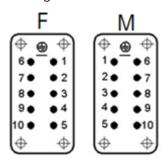
# **Technical Drawings:**

Housing

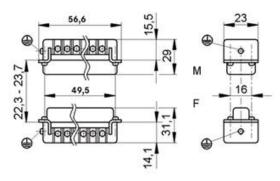


Insert

# Pin assignment:



#### Dimensions:



Creator: JOKR1/PDP Document: DB75009629EN Page 2 of 3 Released: IVSE1/PDP Version: 02

# 75009629

# **DATA SHEET**

Valid from: 24.04.2019

**EPIC<sup>®</sup> KIT H-A 10 TBF M20** 





Industrial machinery and plant engineering



Mechanical resistance



Robust



Waterproof



Assembly time



Space requirement

#### Info

Compact, robust metal housings size H-A 10 Robust power supply connector Straight cable entry into the contacts

# **Application range**

Machine and equipment manufacturing Control engineering Electronic laboratory

# Remark

Photographs are not to scale and do not represent detailed images of the respective products.