10184202

DATA SHEET

Valid from: 03.11.2020

EPIC® H-BE 32 SCM/BCM CRIPMTERMINATION



Description

- Inserts of the EPIC® H-BE series are regarded as classics in the industry and are ideal for use at higher voltages and currents.
- Crimp termination creates a vibration-proof connection, ensures maximum contact reliability between contact and wire and is suitable for automated assembly.
- Can be used in rail vehicles in conformity with standards (test of fire behavior according to DIN EN 45545-2:2016-02, requirement set R22 and R23, hazard levels HL1, HL2 and HL3).
- In the EPIC[®] H-BE series, inserts of different connection types within the same size can be combined as desired (screw, crimp, cage clamp or push-in).



General Characteristics

Series H-BE 32 for machined crimp contacts

Version Male (Article No. 10184202)
Female (Article No. 10185202)

Number of Contacts 32 + 2 PE

Termination Methods Crimp termination: 0.14 – 4.0 mm² (AWG 26–AWG 12)

Temperature Range -40°C to +125°C

Mechanical Characteristics

Cycle of mechanical operation ≥ 500

Electrical Characteristics

500 V Rated Voltage, IEC Rated Voltage, UL 600 V Rated Voltage, CSA 600 V Rated Impulse Voltage 6 kV Rated Current, IEC 16 A Rated Current, UL 16 A Rated Current, CSA 16 A Contact Resistance ≤ 5 mOhm

Materials and Surfaces

Contacts Copper alloy, hard silver-plated, hard gold-plated

Insulating Body PC Flammability Class according to UL 94 V0

Approvals

Degree of Soiling

UL-Approval, E-File-Number E75770



Creator: STKU3/PDP	Document: DB10184202EN	Page 1 of 3
Released: IVSE1/PDP	Version: 01	

DATA SHEET

Valid from: 03.11.2020

10184202

EPIC® H-BE 32 SCM/BCM CRIPMTERMINATION



Standard

Safety Standards

Railway applications
Fire protection on railway vehicles

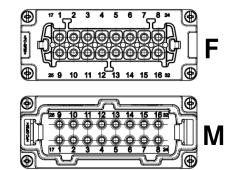
Railway applications Rolling stock equipment Shock and vibration tests IEC 61984, UL 1977, CSA-C22.2 No. 182.3

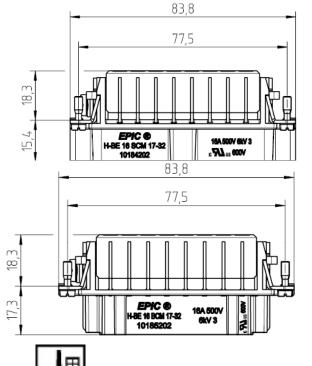
DIN EN 45545-2:2016-02 Requirement sets R22 and R23, Hazard level HL1, HL2 and HL3)

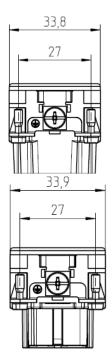
DIN EN 61373 Category 2

Technical Drawings









Industrial machinery and plant engineering



Rail

Creator: STKU3/PDP	Document: DB10184202EN	Daga 2 of 2
Released: IVSE1/PDP	Version: 01	Page 2 of 3

10184202 DATA SHEET

Valid from: 03.11.2020

EPIC® H-BE 32 SCM/BCM CRIPMTERMINATION





Robust



Temperature-resistant

Info

Multifunctional insert for versatile appliactions

Screw, crimp, cage clamp and Push-In version - freely combinable

The default PE-position is next to pin 1. PE-position can be changed to the other end of the connector if the change is made on <u>both</u> connectors (male and female)

Application range

Mechanical engineering; Light & sound technology; Plastics industry, Railway applications / vehicle construction

Remark

Photographs are not to scale and do not represent detailed images of the respective products.